

MUTUAL

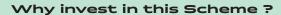
Aim to reach

the peak of financial growth

Mahindra Manulife Aggressive Hybrid Fund

(An open ended hybrid scheme investing predominantly in equity and equity related instruments)

December 31, 2024





Balanced portfolio with growth focus



Data as on December 31, 2024

Security selection through robust process frameworks



Suitable for planning long term goals

Scheme Positioning

- Tactical allocations across asset class adaptive to market cycles
- Higher equity allocation to companies with high growth potential from across market caps
- High emphasis on quality of debt securities through a robust credit risk appraisal process

12 Month Market Capitalization Trend (% to Equity Holdings)



As per the Market Capitalization data provided by AMFI (In line with the applicable SEBI guidelines)

Top 5 Sectors of the scheme@ (% to Net Assets)

Sector	MMAHF*	CRISIL Hybrid 35+65 Aggressive Index			
Financial Services	24.31%	30.22%			
Information Technology	6.86%	11.38%			
Fast Moving Consumer Goods	5.74%	7.17%			
Automobile And Auto Components	4.82%	7.02%			
Healthcare	4.72%	5.65%			

[®]For the equity portion

*Mahindra Manulife Aggressive Hybrid Fund

Portfolio Information

Annualised Portfolio YTM*1^	7.58%²
Macaulay Duration^	5.03 years ²
Modified Duration^	4.82 ²
Residual Maturity^	10.18 years ²
Portfolio Turnover Ratio (Last 1 year)	0.83
As on (Date)	December 31, 2024
Standard Deviation	10.93%
Beta	1.11
Sharpe Ratio#	0.72
Jenson's Alpha	0.2236

*In case of semi annual YTM, it will be annualised ^For debt component

#Risk-free rate assumed to be 7.15% (MIBOR as on 31-12-24) - Source: www.mmda.org

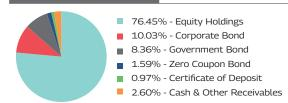
¹Yield to maturity should not be construed as minimum return offered by the Scheme; ²Calculated or amount invested in debt securities (including accrued interest), deployment of funds in TREPS and Reverse Repo and net receivable / payable.

Calculated for the period since inception till December 31, 2024. | Data Source: ICRA Analytics, Bloomberg | Data as on December 31, 2024 | N.A.: Net Assets

Portfolio Update for the Month

- Key Overweight sectors/Industries include Consumer Durables , Construction and Construction Materials sector vs the Scheme's Benchmark
- Key Underweight sectors /Industries include Metals & Mining, Oil & Gas and IT vs the Scheme's Benchmark

Asset Allocation (%)



Data as on December 31, 2024

Top 10 Equity Holdings (as on December 31, 2024)

Security	% of Net Assets
HDFC Bank Limited	6.49%
ICICI Bank Limited	6.42%
Infosys Limited	3.90%
Reliance Industries Limited	3.43%
State Bank of India	3.24%
Larsen & Toubro Limited	2.83%
Bharti Airtel Limited	2.50%
Axis Bank Limited	2.31%
UltraTech Cement Limited	1.74%
Hindustan Unilever Limited	1.68%
Total	34.56%

Top 5 Debt Holdings (as on December 31, 2024)

Security	% to Net Assets		
7.09% GOI (MD 05/08/2054) (SOV)	2.85%		
7.34% GOI (MD 22/04/2064) (SOV)	2.05%		
Bharti Telecom Limited (CB)	1.80%		
Tata Motors Finance Limited (ZCB)	1.59%		
7.23% GOI (MD 15/04/2039) (SOV)	1.46%		
Total	9.74%		

CP - Commercial Paper, CD - Certificate of Deposit, CB - Corporate Bond, SOV- Sovereign

Investment Objective:

The Scheme seeks to generate long term capital appreciation and also income through investments in equity and equity related instruments and investments in debt and money market instruments. However, there can be no assurance that the investment objective of the Scheme will be achieved. The Scheme does not assure or guarantee any returns.

Fund Manager:

Ms. Fatema Pacha (Equity) | Total Experience: 18 years Experience in managing this fund: 4 years and 2 months (Managing since October 16, 2020)

Mr. Manish Lodha (Equity) | Total Experience: 23 years Experience in managing this fund: 4 years

(Managing since December 21, 2020)

Mr. Rahul Pal (Debt) | Total Experience: 22 years

Experience in managing this fund: 5 years and 5 months (Managing

since July 19, 2019)

Mr. Amit Garg (Debt) | Total Experience: 19 years

Experience in managing this fund: 8 months (Managing since May

02, 2024)

Date of allotment: July 19, 2019

Benchmark: CRISIL Hybrid 35+65 Aggressive Index

Option: IDCW (IDCW Option will have IDCW Reinvestment (D) & IDCW Payout facility) and Growth (D) D-Default

Minimum Application Amount: Rs. 1,000/- and in multiples of Re. 1/-

Minimum Weekly & Monthly SIP Amount: Rs 500 and in multiples of Re. 1/thereafter

Monthly AAUM as on December 31, 2024 (Rs. in Cr.): 1,532.06

Quarterly AAUM as on December 31, 2024 (Rs. in Cr.): 1,491.08 Monthly AUM as on December 31, 2024 (Rs. in Cr.): 1,522.49

Entry Load: Not applicable

Exit Load: 10% of the units allotted shall be redeemed without any exit load, on or before completion of 3 months from the date of allotment of Units.

Any redemption in excess of the above limit shall be subject to the following exit load:

- \bullet An exit load of 1% is payable if Units are redeemed / switched-out on or before completion of 3 months from the date of allotment of Units;
- \bullet Nil If Units are redeemed / switched-out after completion of 3 months from the date of allotment of Units

Significant Portfolio changes of the Current Month

Fresh Additions		Complete Exits				
Security		Security				
Deepak Fertilizers and Petrochemicals Corporation Limited	-	Avenue Supermarts Limited	-			
Sai Life Sciences Limited	-	Tata Motors Limited	-			
Vishal Mega Mart Limited	-	V-Mart Retail Limited	-			
		Vardhman Textiles Limited	-			

Note: The companies/stock(s) referred above are only for the purpose of disclosure of significant portfolio changes during the month and should not be construed as recommendation to buy/sell/ hold. The fund manager may or may not choose to hold these companies/stocks, from time to time. Investors are requested to consult their financial, tax and other advisors before taking any investment decision(s). Data as on December 31, 2024

Scheme Performance (as on December 31, 2024)

Mahindra Manulife		CAGR Re	eturns (%)		Value of Investment of ₹ 10,000*				NAV / Index Value	
Aggressive Hybrid Fund	1 Year	3 Years	5 Years	Since Inception	1 Year (₹)	3 Years (₹)	5 Years (₹)	Since Inception	(as on December31, 2024)	
Regular Plan - Growth Option	19.51	15.41	18.65	18.99	11,968	15,378	23,536	25,825	25.8247	
CRISIL Hybrid 35+65 Aggressive Index^	12.69	11.85	14.59	14.44	11,280	13,996	19,773	20,876	19,772.69	
Nifty 50 TRI^^	10.00	12.16	15.52	15.59	11,009	14,114	20,587	22,047	35,155.77	

ABenchmark AAdditional Benchmark. CAGR - Compounded Annual Growth Rate. Inception/Allotment date: 19-Jul-19. Past performance may or may not be sustained in future and should not be used as a basis of comparison with other investments. Since inception returns of the scheme is calculated on face value of Rs. 10 invested at inception. The performance details provided above are of Growth Option under Regular Plan. Different Plans i.e Regular Plan and Direct Plan under the scheme has different expense structure. Based on standard investment of Rs. 10,000 made at the beginning of the relevant period. Ms. Fatema Pacha is managing this scheme since October 16, 2020. Mr. Manish Lodha is managing this fund since December 21, 2020. Mr. Amit Garg is managing the scheme since May 02, 2024.

SIP Performance (as on December 31, 2024)

SIP Investment	Total Amount	Regu	lar Plan	•	35+65 Aggressive dex^	Nifty !	50 TRI^^
Period	Invested (₹)	Market Value (₹)	CAGR Returns (%)	Market Value (₹)	CAGR Returns (%)	Market Value (₹)	CAGR Returns (%)
1 Year	1,20,000	1,26,563	10.29	1,23,788	5.90	1,21,600	2.48
3 Years	3,60,000	4,78,866	19.42	4,45,939	14.40	4,45,159	14.28
5 Years	6,00,000	9,79,890	19.70	8,74,319	15.04	9,11,976	16.76
Since Inception	6,50,000	11,03,409	19.53	9,77,631	15.00	10,21,475	16.63

^Benchmark ^^Additional Benchmark. CAGR - Compounded Annual Growth Rate. Inception/Allotment date: 19-Jul-19. **Past performance may or may not be sustained in future and should not be used as a basis of comparison with other investments.** Returns greater than 1 year period are compounded annualized. For SIP returns, monthly investment of equal amounts invested on the 1st business day of every month has been considered. CAGR Returns (%) are computed after accounting for the cash flow by using the XIRR method (investment internal rate of return).

Distributed by:

Disclaimer: Readers of this material should rely on information / data arising out of their own investigations and advised to seek independent professional advice and arrive at an informed decision before making any investments. Neither Mahindra Manulife Investment Management Private Limited nor Mahindra Manulife Trustee Private Limited, its directors or associates shall be liable for any damages that may arise from the use of the information contained herein.

Get in Touch: Unit No. 204, 2nd Floor, Amiti Building, Piramal Agastya Corporate Park, LBS Road, Kamani Junction, Kurla (W), Mumbai - 400 070.

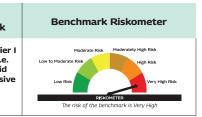
Phone: +91-22-66327900. Fax: +91-22-66327932

Toll Free No.: 1800 419 6244 Website: www.mahindramanulife.com

Scheme

	This Product is Suitable for investors who are seeking**
Mahindra Manulife Aggressive Hybrid	Long term capital appreciation and generation of income;
Fund	 Investment in equity and equity related instruments and debt and money market instruments.

Scheme Riskometer	Benchmark
Moderate Risk Low to Moderate Risk High Risk Very High Risk RISKOMETER The risk of the scheme is Very High	As per AMFI Ti Benchmark i. CRISIL Hybrid 35+65 Aggress Index



^{**}Investors should consult their financial advisers if in doubt about whether the product is suitable for them.

Scheme Name	Scheme	Fund Manager(s)	Managing	CAGR Returns (%)		
	Inception Date		since	1 yr	3 yrs	5 yrs
Mahindra Manulife ELSS Tax Saver Fund - Reg - Growth	18-Oct-16	Ms. Fatema Pacha	16-Oct-20	1210	12.02	10.00
		Mr. Manish Lodha	21-Dec-20	12.18	12.93	18.02
Nifty 500 TRI^				16.10	15.41	18.97
Mahindra Manulife Multi Cap Fund - Reg - Growth	11-May-17	Mr. Manish Lodha	21-Dec-20	23.23	18.96	24.23
		Ms. Fatema Pacha	16-Oct-20	23.23	10.90	24.23
Nifty 500 Multicap 50:25:25 TRI^				19.17	17.94	22.81
Mahindra Manulife Consumption Fund - Reg - Growth	13-Nov-18	Mr. Navin Matta	24-Oct-24	21.14	18.40	17.47
		Ms. Fatema Pacha	21-Dec-20		10.10	17.77
Nifty India Consumption TRI^				19.59	18.46	19.33
Mahindra Manulife Mid Cap Fund - Reg - Growth	30-Jan-18	Mr. Krishna Sanghavi	24-Oct-24	29.00	23.94	27.60
		Mr. Manish Lodha	21-Dec-20			
		Ms. Kirti Dalv‡	03-Dec-24			
Nifty Midcap 150 TRI^				24.24	23.18	28.29
Mahindra Manulife Equity Savings Fund - Reg - Growth	01-Feb-17	Mr. Manish Lodha (Equity Portion)	21-Dec-20			
		Mr. Renjith Sivaram (Equity Portion)	03-Jul-23			
		Mr. Rahul Pal (Debt Portion)	Since inception	8.24	8.29	10.84
		Mr. Pranav Patel ^{\$#}	05-Jan-24			
Nift - Fourity - Courings TDIA				0.70	0.00	0.70
Nifty Equity Savings TRI^	1E Mar 10	Mc Catoma Dasha	21 Doc 20	8.79	8.66	9.79
Mahindra Manulife Large Cap Fund - Reg - Growth	15-Mar-19	Ms. Fatema Pacha	21-Dec-20	12.70 12.84	11.88 12.83	15.23 16.08
Nifty 100 Index^	30 Doc 10	Mr. Manich Lodha	21 Dec 20			
Mahindra Manulife Large & Mid Cap Fund - Reg - Growth NIFTY Large Midcap 250 TRI^	30-Dec-19	Mr. Manish Lodha	21-Dec-20	16.50 18.51	16.26 18.03	21.66 22.17
Mahindra Manulife Arbitrage Fund - Reg - Growth	24-Aug-20	Mr. Navin Matta(Equity Portion)	24-Oct-24	10.31	16.03	22.17
Maiinula Mailathe Albitiage Pulla - Reg - Glowth	24-Aug-20	Mr. Manish Lodha (Equity Portion)	21-Dec-20	6.07	5.01	_
		Mr. Rahul Pal (Debt Portion)	Since inception	0.07	3.01	_
Nifty 50 Arbitrage Index^		Till Harlact ac (Bebet Greiott)	Since inception	7.46	6.54	_
Mahindra Manulife Focused Fund - Reg - Growth	17-Nov-20	Mr. Krishna Sanghavi	Since inception	7.40	0.5 1	
		Ms. Fatema Pacha	21-Dec-20	20.48	19.32	-
Nifty 500 Index TRI^				16.10	15.41	-
Mahindra Manulife Flexi Cap Fund - Reg - Growth	23-Aug-21	Ms. Fatema Pacha	Since inception			
		Mr. Manish Lodha		14.51	14.99	-
Nifty 500 TRI^				16.10	15.41	-
Mahindra Manulife Liquid Fund - Reg - Growth	04-Jul-16	Mr Rahul Pal	Since inception	7.33	6.41	5.35
		Mr. Amit Garg	08-Jun-20	7.55	0.41	5.55
CRISIL Liquid Debt A-I Index^				7.28	6.46	5.41
Mahindra Manulife Low Duration Fund - Reg - Growth	15-Feb-17	Mr Rahul Pal	Since inception	7.11	5.83	5.39
CRISIL Low Duration Debt A-I Index^				7.60	6.50	6.06
Mahindra Manulife Ultra Short Duration Fund - Reg -	17-Oct-19	Mr Rahul Pal	Since inception	7.29	6.17	5.54
Growth		Mr. Amit Garg	08-Jun-20		0.11	
CRISIL Ultra Short Duration Debt A-I Index^				7.59	6.66	5.91
Mahindra Manulife Overnight Fund - Reg - Growth	23-Jul-19	Mr Rahul Pal	Since inception	6.59	5.93	4.83
energy to the state of		Mr. Amit Garg	08-Jun-20			
CRISIL Liquid Overnight Index^	20.4		<u> </u>	6.73	6.08	4.98
Mahindra Manulife Dynamic Bond Fund - Reg - Growth	20-Aug-18	Mr. Rahul Pal	Since inception	8.26	4.97	4.60
CRISIL Dynamic Bond A-III Index^	22 5-1- 24	Mr. Delivit Del	Circo in continu	8.86	6.00	6.88
Mahindra Manulife Short Duration Fund - Reg - Growth	23-Feb-21	Mr. Rahul Pal	Since inception	7.41	5.58	-
CDISIL Short Duration Dobt A II Indov		Mr. Pranav Patel ^{s#}	05-Jan-24	7.00	611	
CRISIL Short Duration Debt A-II Index^		M. Fatana B. J. G. H. B. H. S.		7.80	6.11	-
Mahindra Manulife Balanced Advantage Fund - Reg -	30-Dec-21	Ms. Fatema Pacha (Equity Portion)	-			
Growth		Mr. Manish Lodha (Equity Portion)	Since inception	14.02	12.07	-
		Mr. Rahul Pal (Debt Portion)				
Nifty 50 Hybrid Composite Debt 50: 50 Index^				9.50	9.37	_
, , ,	12 0 22	Mr Krishna Car -t	24.0-+ 24			
Mahindra Manulife Small Cap Fund - Reg - Growth	12-Dec-22	Mr. Krishna Sanghavi	24-Oct-24	27.71	-	_
		Mr. Manish Lodha	Since inception			
		Mr. Vishal Jajoo*	23-Dec-24			
DCE 250 Cwell Car TDM				2400		
BSE 250 Small Cap TRI ^A	20.0 : 21		057 5:	24.89	-	-
Mahindra Manulife Asia Pacific REIT FoF - Reg - Growth	20-Oct-21	Mr. Pranav Patel ^{\$#}	05-Jan-24	-9.62	-5.47	_
		Mr. Amit Garg	Since inception	5.02	0	

[^]Benchmark CAGR - Compounded Annual Growth Rate. Spedicated Fund Manager for Overseas Investments.

Past performance may or may not be sustained in future and should not be used as a basis of comparison with other investments. The performance details provided above are of Growth Option under Regular Plan. Different Plans i.e. Regular Plan and Direct Plan under the scheme has different expense structure. Mr. Rahul Pal manages 11 schemes, Ms. Fatema Pacha manages 8 schemes, Mr. Manish Lodha manages 11 schemes each of Mahindra Manulife Mutual Fund and Mr. Amit Garg is managing 5 schemes of Mahindra Manulife Mutual Fund. The performance data for the schemes which have not completed one year has not been provided.

Performance as on December 31, 2024

Get in Touch: Unit No. 204, 2nd Floor, Amiti Building, Piramal Agastya Corporate Park, LBS Road, Kamani Junction, Kurla (W), Mumbai - 400 070. Phone: +91-22-66327900, Fax: +91-22-66327932, Toll Free No.: 1800 419 6244 Website: www.mahindramanulife.com

^{*}Note: Pursuant to notice cum addendum no. 45/2024, Fund Manager of the scheme has been changed with effect from January 01, 2025.
*Note: Pursuant to notice cum addendum no. 43/2024, Fund Manager of the scheme has been changed with effect from December 23, 2024.

^{*}Note: Pursuant to notice cum addendum no. 43/2024, Fund Manager of the scheme has been changed with effect from December 23, 2024. ‡Note- Pursuant to notice cum addendum no. 38/2024, Fund Manager of the scheme has been changed with effect from December 03, 2024.

Disclaimer: Readers of this material should rely on information / data arising out of their own investigations and advised to seek independent professional advice and arrive at an informed decision before making any investments. Neither Mahindra Manulife Investment Management Private Limited nor Mahindra Manulife Trustee Private Limited, its directors or associates shall be liable for any damages that may arise from the use of the information contained herein.